Bahamas National Household Drug Survey

United States Embassy Organization of American States (OAS) Inter-American Drug Abuse Commission (CICAD) Ministry of Health Ministry of National Security Department of Statistics

July 2017

Scope of the Drug Problem

COLUMN DESIGN

ATLAN






- A quarter of a billion (5%) of adults have used drugs at least once in 2015
- 0.6 percent of global adult population suffered from drug use disorders
- Past year users:
 - 183 million cannabis
 - 17 million cocaine
 - 22 million ecstasy

Source: UNODC World Drug Report 2017

Caribbean Region

- Mainly secondary school student drug prevalence surveys
- Users in past month (current) 2010:
 - 37% alcohol
 - 5% cigarettes
 - 4% Inhalants
 - 5% marijuana
 - Cocaine and crack, less than 1% lifetime use

Source: CICAD Comparative Analysis of Student Drug Use in Caribbean Countries, 2010





- Again, most recent prevalence surveys were youth targeted
 - 2011 Secondary School Drug Survey; 2013 Global School Health Survey
 - Most common drug remains alcohol; about a third drank in past 30 days
 - 11%-14% ever used marijuana
 - 2%-5% smoked cigarettes in past month



- Last adult household prevalence survey was in 1991 (16-59 Years); percent EVER using:
 - 74% Alcohol
 - 39% Tobacco
 - 14% Marijuana
 - 6% Cocaine
 - 1% Tranquilizers
 - 3% "Pills"
- Rates higher for young males 18-29 years

Bahamas National Household Drug Survey

ABLAN



Methods

forefet est

ATLANT



- Household Drug Use Prevalence Survey
- Multi-Stage sampling spearheaded by the Department of Statistics

- Six islands: New Providence, Grand Bahama, Andros, Abaco, North Eleuthera, Exuma
- Aimed for sample of 2,500



Sampling Steps

Used constituencies on each island as Supervisory Districts (SD)

Randomly chosen Enumeration Districts (EDs) within each SD

Systematically selected houses in each ED (e.g. every 4th house, with a random start)



Randomly chosen individual 12-65 years in each selected household (Kish method)

- Approved by Ethics Committee and Cabinet
- Trained enumerators using computer tablets
- Software: Survey To Go
- Standardized CICAD questionnaire (also used in Jamaica, Guyana, Suriname)
- Persons 12-65 years eligible
- Consent Forms Used
- Conducted February to April, 2017

Questionnaire

- Questionnaire consisted of 11 main sections:
 - Demographics
 - Perceived risk of alcohol and drug use
 - Use of alcohol and drugs
 - Frequency
 - Quantity
 - Expenditure
 - Age at first use
 - Perceived use by family, friends, and neighbourhood
 - Treatment

Opinion of government response and future possible marijuana laws



- Analysis reflects survey design
- Data weighted to represent population
- Used Excel, SPSS and Stata software
- Present mainly descriptive statistics today





Results

forete: ca

Statistics Town

the local second

ATLAND



Demographics

- n = 2,533
 - Response rate of around <u>70%</u>
- 52% Female
- Average age 36 years
- 94% Black; 90% born in The Bahamas
- 34% Baptist; 11% Catholic; 11% Anglican
- 56% Single, 31% Married, 6% Divorced or Separated

Socio-Economic Status

- Highest Education
 - 54% Completed High School
 - 18% College/University
 - 10% Primary School
 - 4% Vocational Training
- Employment
 - 62% Working
 - 15% Unemployed
 - 14% Students
 - 4% Retired, independent, etc.

Socio-Economic Status

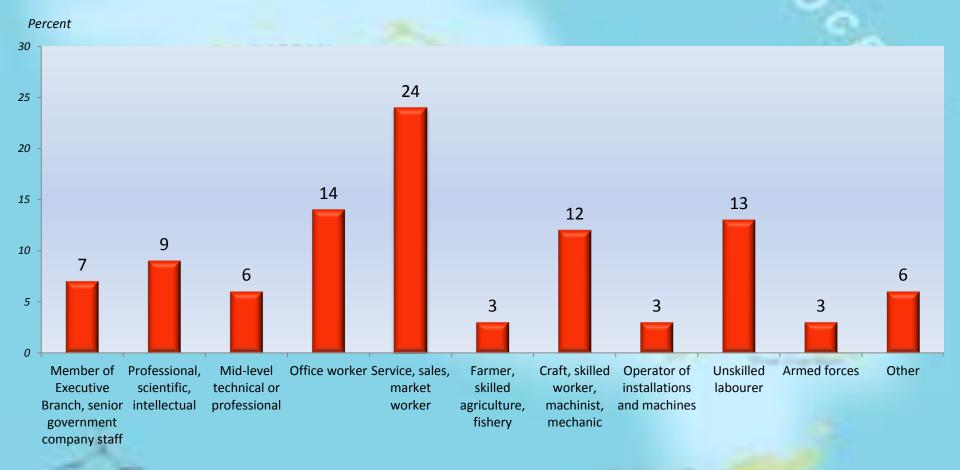
- 40% head of their household
 Most (61%) heads of households were male
- Income



Household Monthly Income

Socio-Economic Status

Percent of Job Groupings



Drug Use Prevalence

ATLAN









Perceived High Risk of Alcohol Consumption

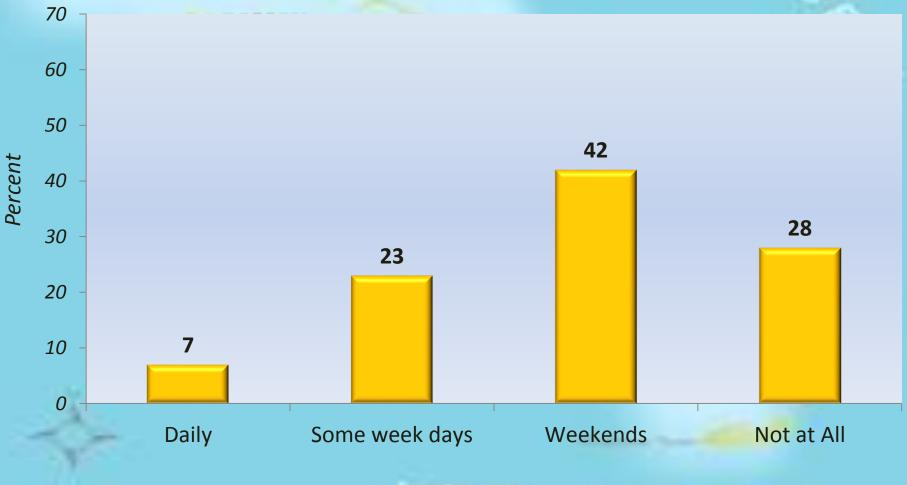


Alcohol

- 74% have drunk alcohol in their life
 - 78% Males, 71% Females
- Average age at first drink is 18 years
- 55% drank in the past year
- 43% are current alcohol consumers (drank in the past 30 days)
 - 52% Males, 34% Females

Beverage Types and Frequency

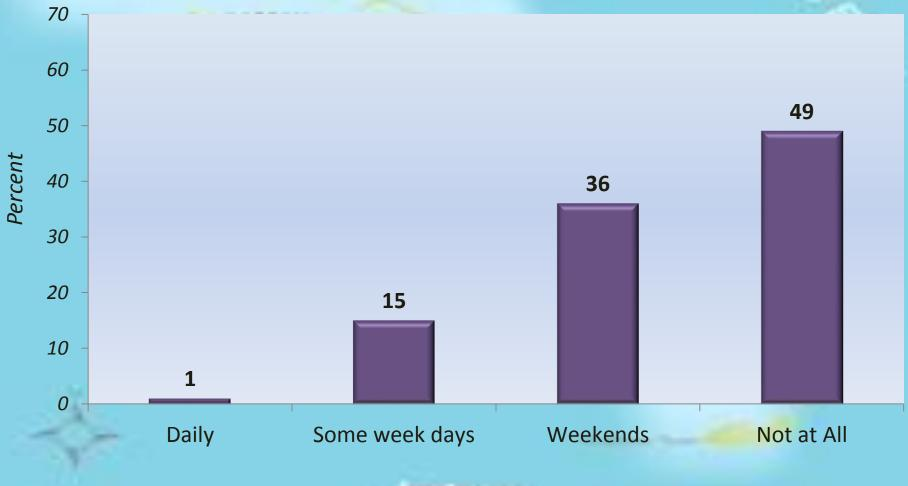
Low Alcohol Content (Beer, Guiness, Breezers)



IT I WE I HAVE A

Beverage Types and Frequency

Medium Alcohol Content (Wine, Bailey's)



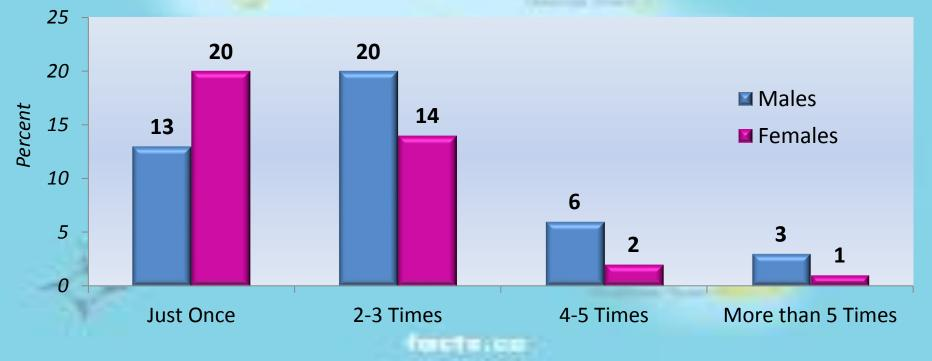
Beverage Types and Frequency

High Alcohol Content (Whiskey, Rum, Vodka, Gin)



High Consumption

- Around one out of five (22%) have gotten drunk at least one day in the past month
- Approximately one out of five (19%) spent more than \$50 on alcohol in the past month
- Binge drinking, 4 (females)/5 (males) or more drinks on one occasion: Binge Drinking in Past Two Weeks



Alcohol Problems

Selected Alcohol Drinking Consequences Occurring at least Monthly



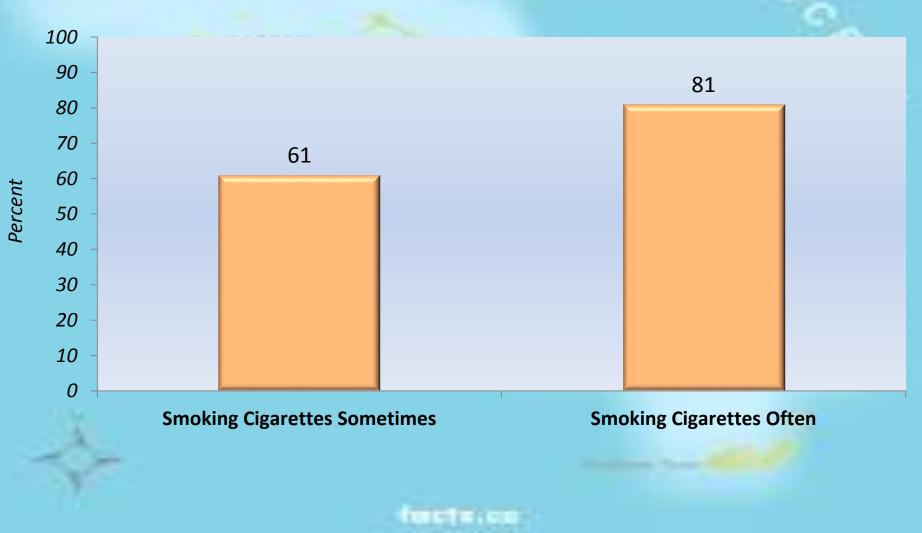
Alcohol Problems cont'd.

- 6% have injured themselves or someone else as result of drinking
 - At least 4,000 injuries a year
- 21% have driven a vehicle in past year while under influence of alcohol
- 7% had friends, relatives or a doctor concerned about their drinking
- 65% (of all persons) have relatives or friends who get drunk
 - Most know two or more





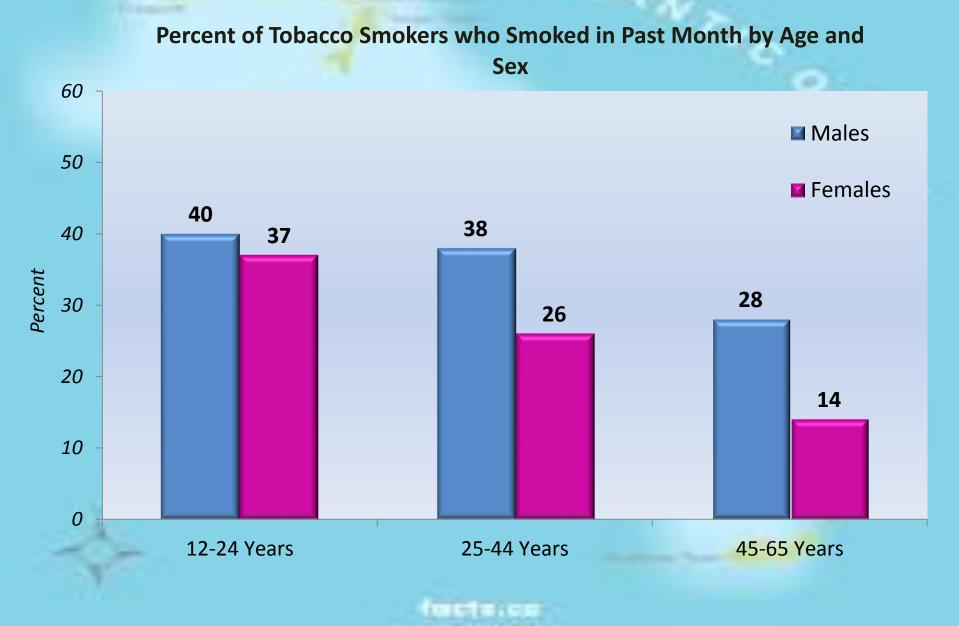
Perceived High Risk of Cigarette Consumption



Tobacco

- 21% have smoked tobacco in their life
 - 33% Males, 9% Females
- Average age of first smoke is 18 years
- 7% are current smokers
 - 12% Males, 2% Females
 - Of current smokers, 56% smoke on a daily basis
- One out of seven smokers spend more than \$50 a month on cigarettes

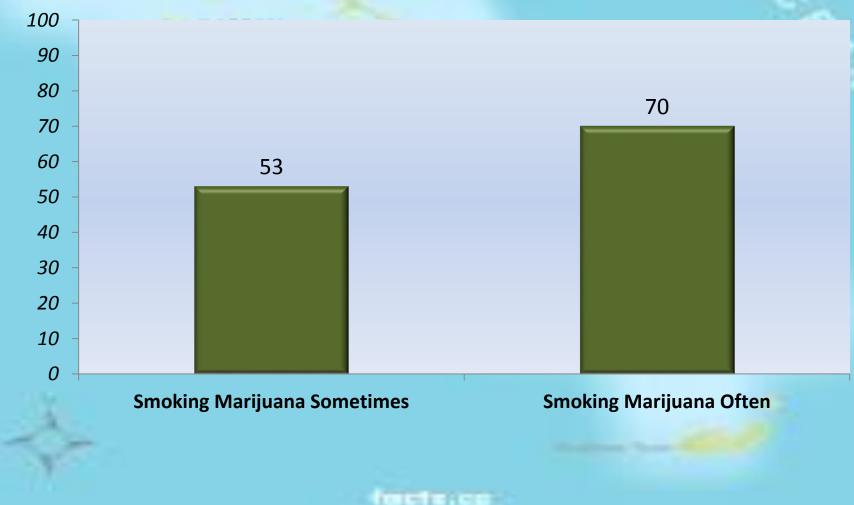
Who are the Current Smokers?







Perceived High Risk of Smoking Marijuana



Percent

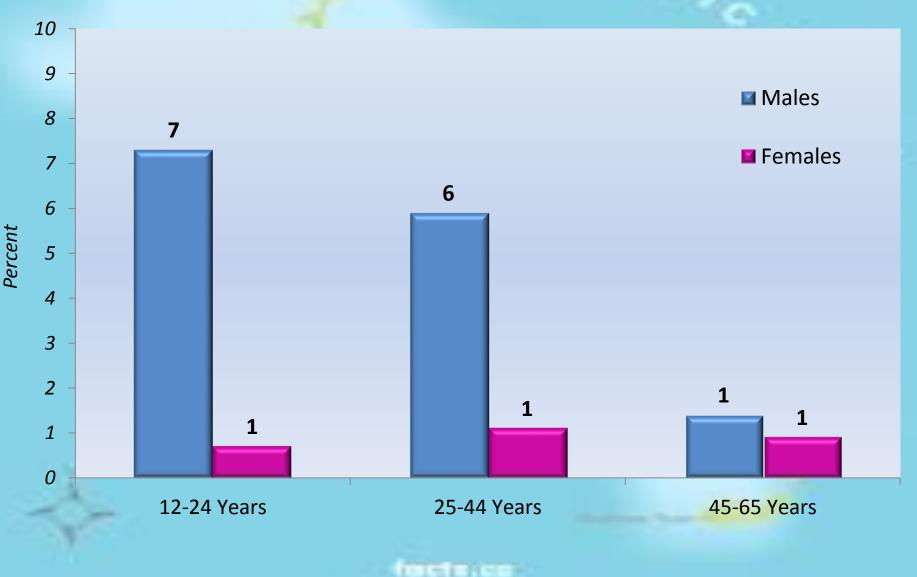


- 13% have smoked marijuana in their life
 - 20% Males, 7% Females
- Average age of first marijuana smoke is 17 years
- 3% smoked marijuana in the past year
- 3% are current marijuana smokers

– 5% Males, 1% Females

Who are the Current Marijuana Smokers?

Percent of Males and Females who Smoked in Past Month



Marijuana Smoking Habits

- Marijuana smokers smoked an average of 17 days in the past month
 - Of these, 40% smoke on a daily basis
 - A monthly average of 11 joints
- Four out of ten spent more than \$50 in past month
 - Joint costs an average of \$7
- 43% of last joint (lifetime users) was "very strong/strong"

A CONTRACTOR OF

Method of Obtaining Marijuana (Last Time)

Don't know 2%	No response 4%	
Other 5%		
Grew it 4%		Bought it 33%
Free/Shared 50%		Traded it 2%

TO DE LE LE LE

Place Where Last Bought Marijuana

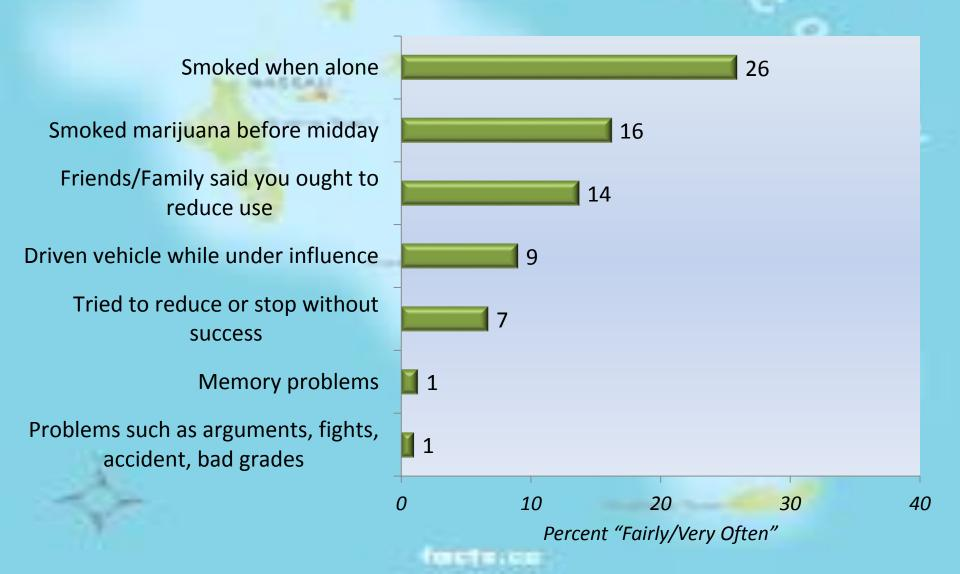
Inside public building (store, restaurant) 5% Outside on school property 12% Inside a home, apartment, dorm 5%

Other place 24% /

—Outside in public area (parking lot) 34%

Marijuana Abuse

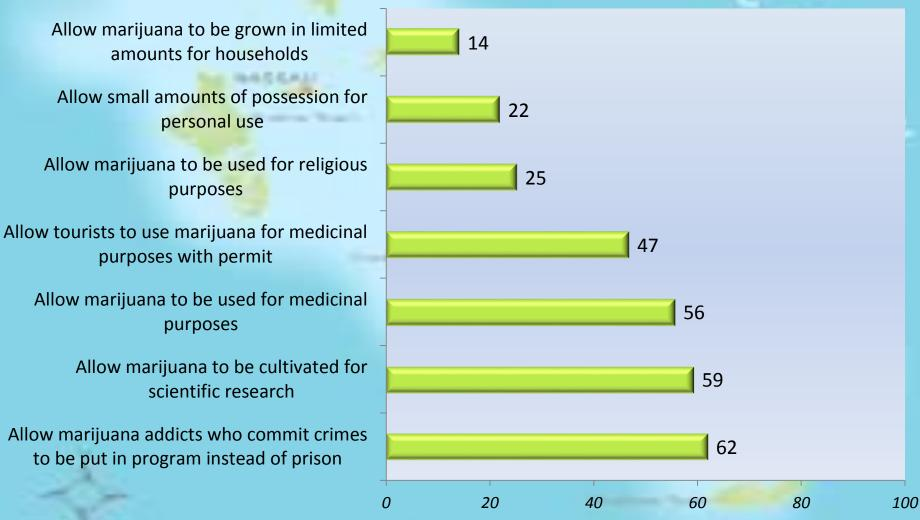
Signs of Marijuana Abuse Occurring in Past Year



Marijuana as "Medicine"

- Many persons have used marijuana other than smoking:
 - Pastries, candies, sweets, etc. (7%)
 - Teas, juices (3%)
 - Oils, butter, wax, etc. (1%)
- 2% have used it for a medical condition, including:
 - Asthma
 - Flu
 - Back problems
 - Headaches
 - General sickness
 - Pain
 - Stress
 - Diabetes
 - Calms them

Marijuana Policies



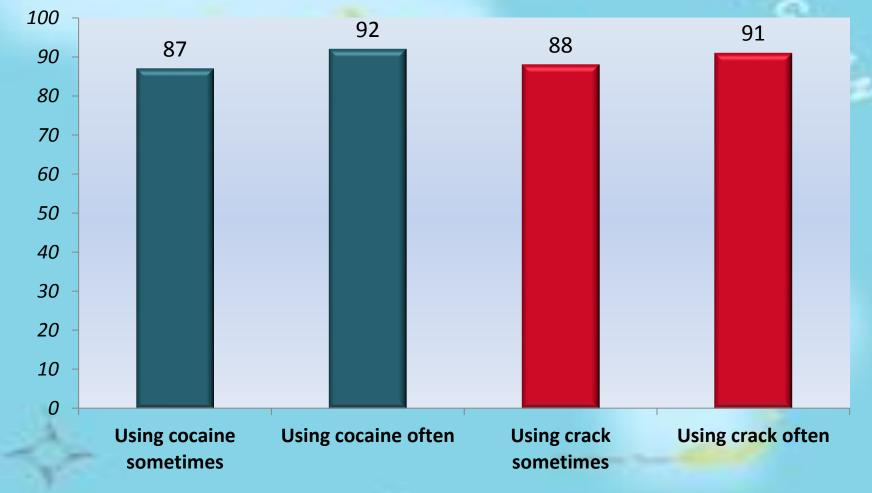
Opinions for Marijuana Laws and Policy

Percent "Completely Agreeing/Agreeing"





Perceived High Risk of Cocaine Use



Percent

Cocaine

- 1% indicated ever using cocaine
 - 2% males, 0.4% females
 - Average age of first use is 25 years
 - 0.05% are current users of cocaine
- Around 1% have ever used crack cocaine
 - 1% males, 0.5% females
 - Average age is also 25 years for first use
 - 0.03% are current users

Emerging Drugs

forete.co

Bushissen Tumor

ATLANK



Inhalants (glue, paint, varnish, gasoline)

- 0.3% are lifetime users

- Grabba
 - 3% have used in their life
 - 22 years, average age of first use
- Beady/Bidi
 - 5% have used
 - 20 years, average first use age

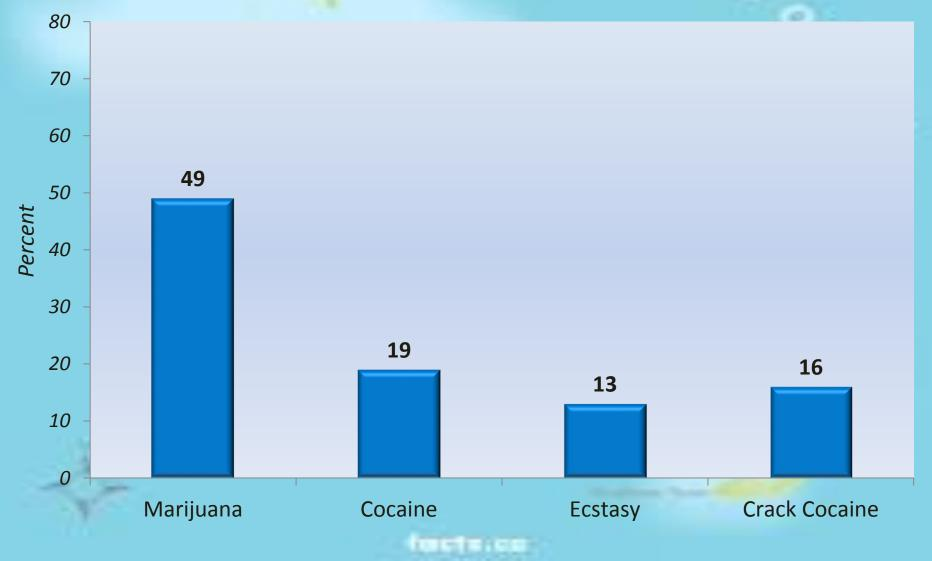
- E-Cigarettes (hookah pens)
 - 2% lifetime users
 - 20 years
- Hookah Pipes (tobacco water pipes)
 - 2% lifetime users
 - 21 years
- Lean (sizzurp)
 - 2% lifetime users
 - 20 years

- Prescription Drugs (all less than 1%)
 - Tranquilizers 0.4% lifetime users
 - Stimulants 0.4%
 - Pain-Killers 0.6%





Percent with "Easy" Access to Illegal Drugs



Drug Access cont'd.

 Four out of ten (42%) have friends/ family members who take illegal drugs

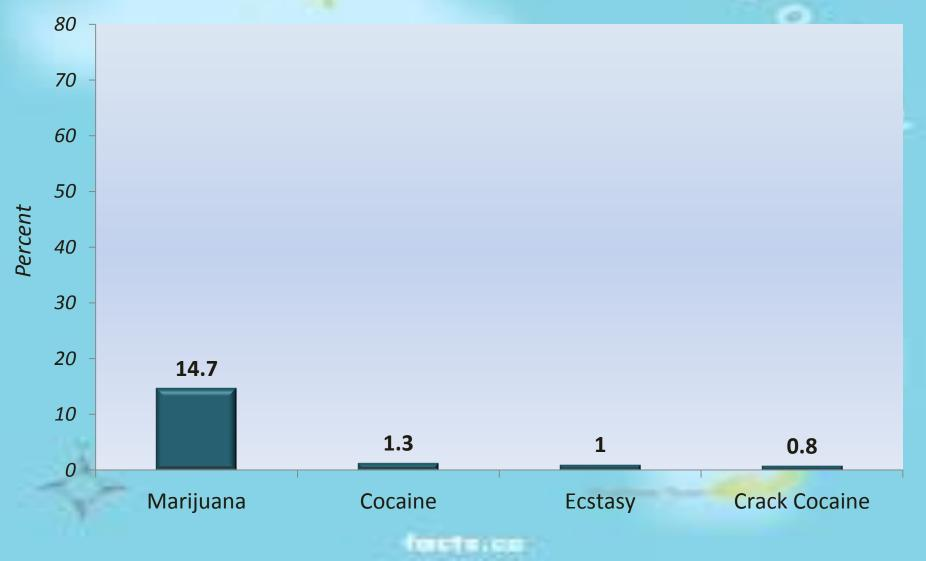
Most know two or more

36% had a chance to try an illegal drug
– Eight out of ten two or more times

 One out of ten (10%) answered "maybe" or "yes" they are curious to try an illegal drug

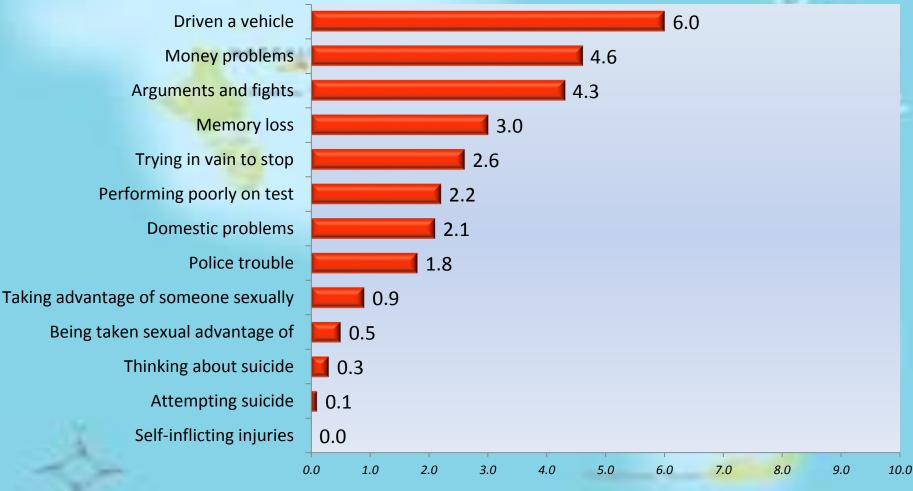
Drug Access cont'd.

Percent Offered Illegal Drugs at Least a Year Ago



Drug Use Problems

Users Experiencing Selected Consequences of Drug and Alcohol Use



Percent "Sometimes/Fairly/Very Often"

Treatment

forets.cs.

ATLANT



- 2% ever received treatment
 - Of these, a third within the past year
 - 9% for only alcohol
 - 66% for only drugs
 - 19% both alcohol and drugs
 - Most admitted in a rehabilitation centre
 - Average of 4 months
- 2% felt the need for treatment who did not get treatment
 - Not ready to stop using (most popular)
 - Don't know where to get treatment
 - No transportation
 - Could not afford
 - Negative effect on job

Workplace Alcohol and Drug Policies

 48% reported NO existence of special regulations at their job controlling substance use among employees

 63% did NOT receive information about drug and alcohol prevention and use

 63% reported NO programs for employees with substance use problems

Neighbourhood Activities

Users Experiencing Activities in Their Community



Percent "A Great Deal"

Perceptions of Drug Situation and Government Response

- Most (70%) believe drug use in The Bahamas has increased
- Around two out of three (64%) believe the drug situation will get worse
- 37% believe the drug issue is among important concerns of the government
- 3% know of drug prevention programs in their community
- 12% know the name of the country's drug control agency
- 9% know the name of the country's national drug prevention agency

Conclusions

forete.cs

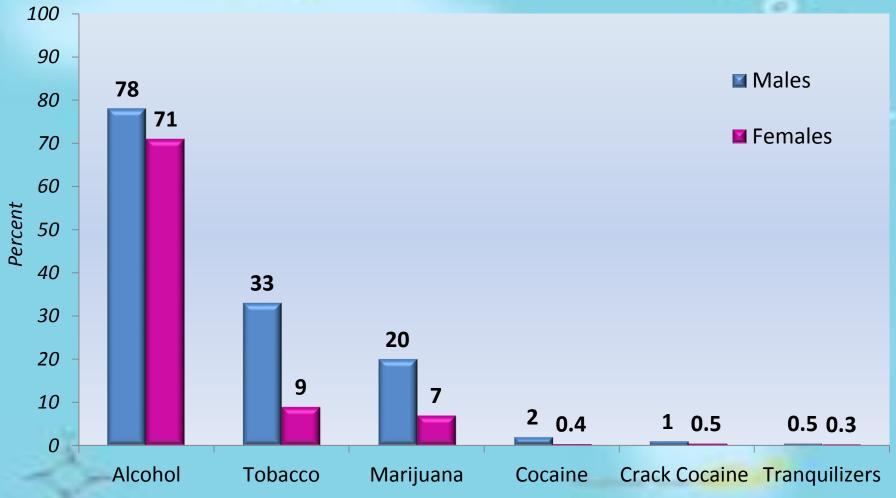
Total States Total

ATLANT





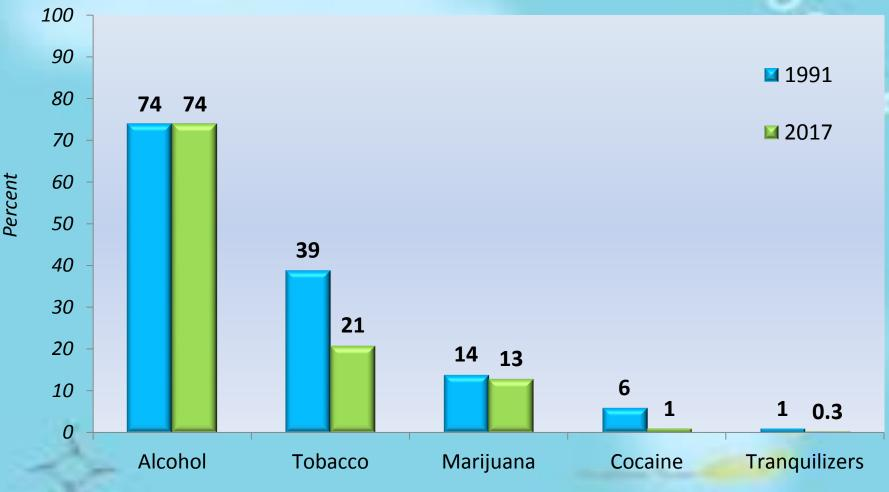
Percent of Males and Females Who Ever Used



TO REFER LINES

Compared with 1991...

Percent of Selected Drugs Ever Used – Comparison with 1991 Prevalence Survey



TO LET EL EL EL

Compared with 1991...

- Males are still more likely than females to use drugs
- The most prevalent drugs continue to be:
 - Alcohol
 - Tobacco
 - Marijuana
- Levels of alcohol and marijuana use remain the same

Compared with 1991...

- Declining use of drugs:
 - Tobacco
 - Cocaine
 - Tranquilizers

 Cocaine use appears to be very low in the current survey





 While use of these drugs (TOBACCO, COCAINE, TRANQUILIZERS) appear to be declining, ongoing prevention messages need to be maintained and continuously strengthened.

 Workplace policies regarding drug and alcohol abuse need to established and/or strengthened.

- There appear to be emerging drug trends
 - Bidi (5%)
 - Grabba (3%)
 - Lean/Cough syrup, Hookah Pipes, E-cigarettes (each 2%)

 While use of fairly new drugs are at a minimal level, due vigilance is needed to identify gateways and monitor any shifts in trends.

- With the relative ease of access to marijuana, there is an urgent need to increase drug prevention education about marijuana abuse and its long-term harmful health effects.
- Places where drugs are purchased are key locations to target when launching prevention messages.

- Vulnerable groups (e.g., those with friends and family who use drugs or neighbourhoods where drugs are used) need to be targeted for education and prevention.
- Abuse of prescription drugs does not appear to be a problem. However, as worldwide concern increases about prescription drug abuse, we must remain vigilant about local patterns of use.

Recommendations...

 These will come from the workshop discussions

Contract Tumor



